


# **Eyeleds® FloorLEDS Round**





#### Features & Benefits:

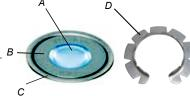
- A new generation of indoor floor lighting, based on LED technology
  Easy to install and widely applicable with a recess depth of only 6,5mm
  Top quality SMD LED: bright and powerful light with an extreme long lifespan up to 100.000h
  Solid 'walk-over' construction, designed for loads up to 285kg
  Energy saving (0,3W per unit), UV resistant, IP67 dust proof and water resistant
  Low temperature, LED unit remains <35°C
  Individual LED units can easily be replaced with a special repair kit
  Approved and certified by German VDE test institute
  Installation possible in accordance with official standards
  3 years of European Product Warranty

### Materials & Dimensions LED unit:

- A: Light Surface: B: Decoration Ring:
- Trim Ring: D: Clamp Ring.

Polycarbonate lens 850°C – ø 21,5mm. Brushed Stainless Steel (1.4301/V2A/Inox 304) – ø 37,4mm. Brushed Stainless Steel (1.4301/V2A/Inox 304) – ø 45mm.

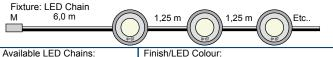
Stainless Steel (Galvanised) - 57,5mm.



Plug-In Power Supply Euro

88 x 52 x 26m

### System Components:



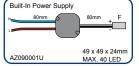
3L: 485.172.0U

5L: 486.172.0U 8L: 487.172.0U 20L: 488.172.0U Finish/LED Colour:

03509 brushed stainless steel / white LED 21609 brushed stainless steel / blue LED 26209 brushed stainless steel / green LED 32209 brushed stainless steel / red LED 04109 brushed stainless steel / amber LED


04009 brushed brass / amber LED

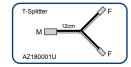
Item Code Example: 5L chain br.stainless steel / White LED = 486.172.0U.035.09



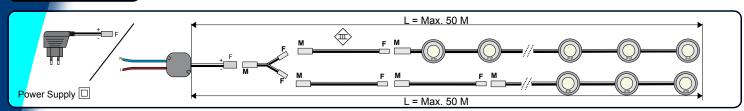


IP20 IP67



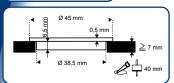


#### Connection Diagram:

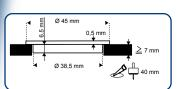


AZ150001U

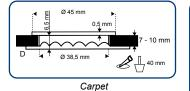
## Build-In Diagram:



Hardwood & Laminate



Tiles/Natural Stone



Ø 38,5 mm Grain Size ≤ 4mm K

Quartz Flooring





IP67











**Patented System** 



ZONE (0 + (1) + (2) + (3) =

Bathroom Zones:





L=Max.50m L=Max. 160



ZONE 1 + 2 + 3 = 6





1

© All rights reserved. The info