

SHUTTER CURTAIN

Manufactured from pre-galvanized material, 75mm curved lath. The curtain, when assembled is held in position with purposely designed end fittings, which act as a curtain alignment system. The bottom panel of the shutter is terminated with a galvanized steel angle with horizontal and vertical slots.

OPERATION

The door is arranged for an electric motor unit with fusible link or solenoid release unit complete with built on starter, or direct drive maintained power.

ORDER INFORMATION

JOB No:

ORDER No:

OPENING HEIGHT:

OPENING WIDTH:

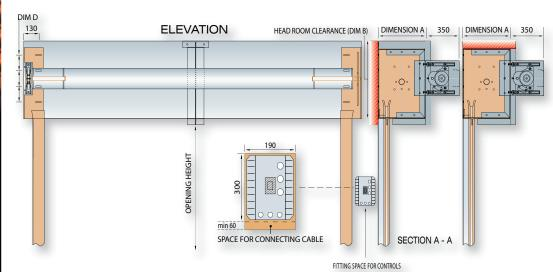
GUIDE TYPE:

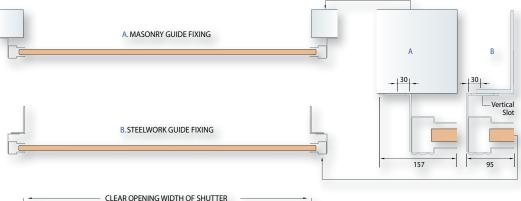
DELIVERY DATE:

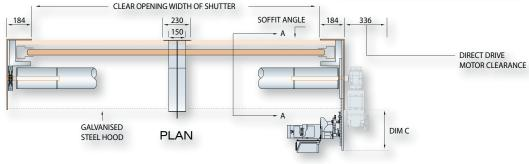
DELIVERY ADDRESS:

GENERAL NOTES:

FIREFLEX S - THE PROTECTIVE SOLUTION







WIDTH	HEIGHT	DIM A	DIM B	
2500	2500	350	450	
3000	3000	400	500	
4000	4000	400	550	
5000	5000	450	600	
6000	6000	500	650	
Door hood a	addition - Dim B + 5	50 All Dimens	All Dimensions in mm	

